





As a student in Wales your child has access to free online resources provided by the Welsh Government.

This includes access to:

• Microsoft 365 (including Word, Excel and Outlook e-mail), as well as Flipgrid and Minecraft:

Education Edition (provided by the Microsoft Corporation)

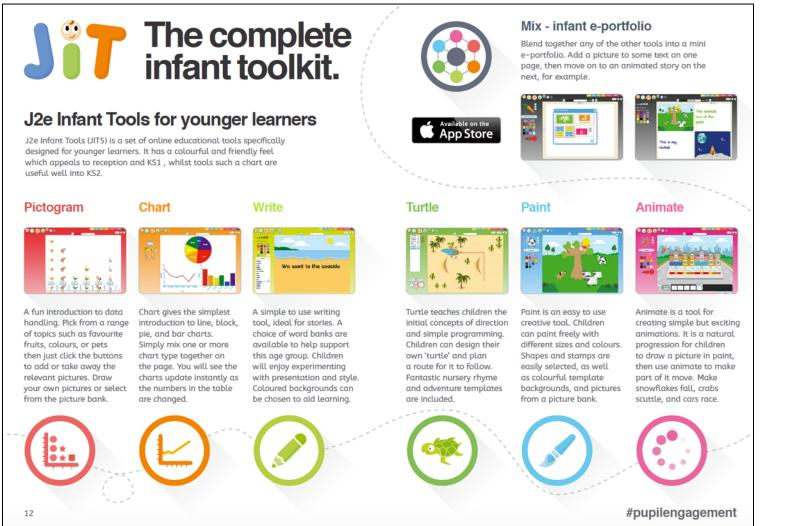
- The Google G Suite for Education suite of online tools, which is provided by Google, Inc;
- Just2easy tool suite.

If you would like your child's username and password to access these online resources,

please contact your child's class teacher using the Class Dojo app.

Attached is a simple user guide on how to access the hwb resources and how to use 'Jit5'

- one of the tools provide by 'Just2Easy' that is aimed towards younger learners.



## Visit <u>https://hwb.gov.wales</u> . Click the 'Log In' button.



# Learning and teaching for Wales

The Curriculum for Wales and free educational tools and materials.







## Enter your username. Click 'Next'.



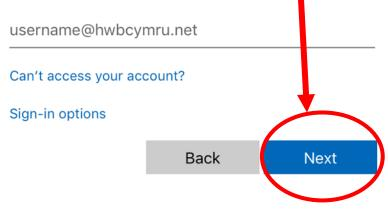
Llywodraeth Cymru Welsh Government



ADDYSG CYMRU EDUCATION WALES cenhadaeth ein cened! | our national mission

## **Hwb**<sup>°</sup>

### Sign in

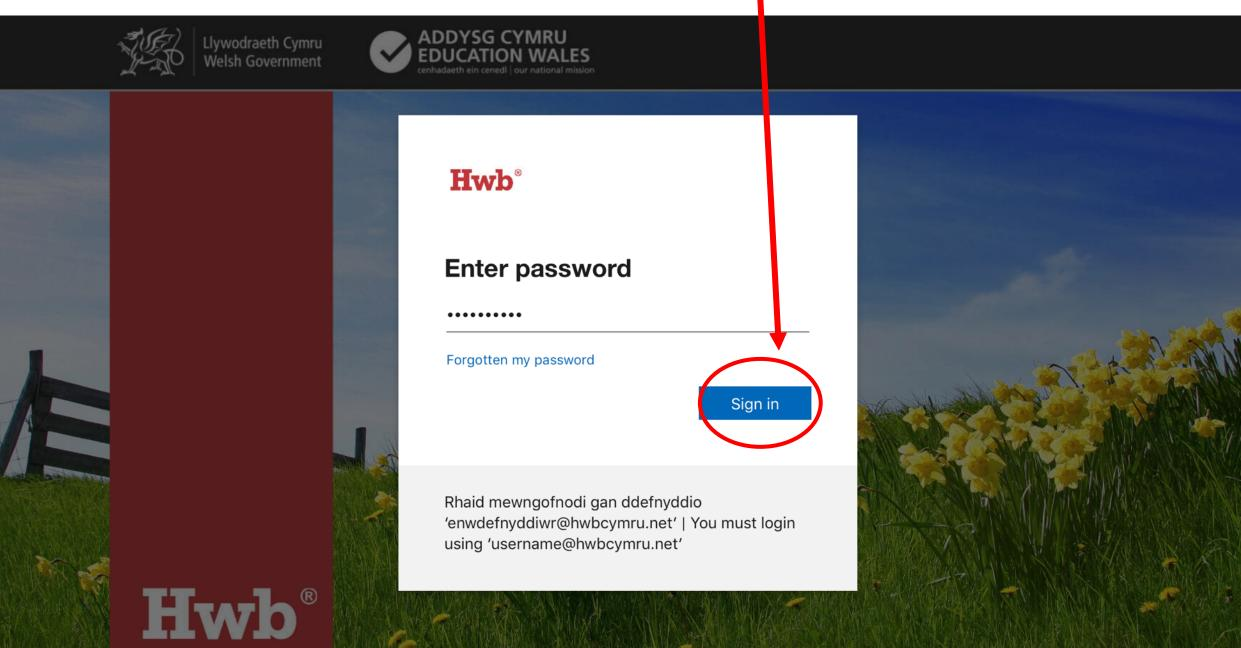


Rhaid mewngofnodi gan ddefnyddio 'enwdefnyddiwr@hwbcymru.net' | You must login using 'username@hwbcymru.net'





## Enter your password. Click 'Sign In'.



## Click on the 'Menu' waffle.



## Learning and teaching for Wales

The Curriculum for Wales and free educational tools and materials.







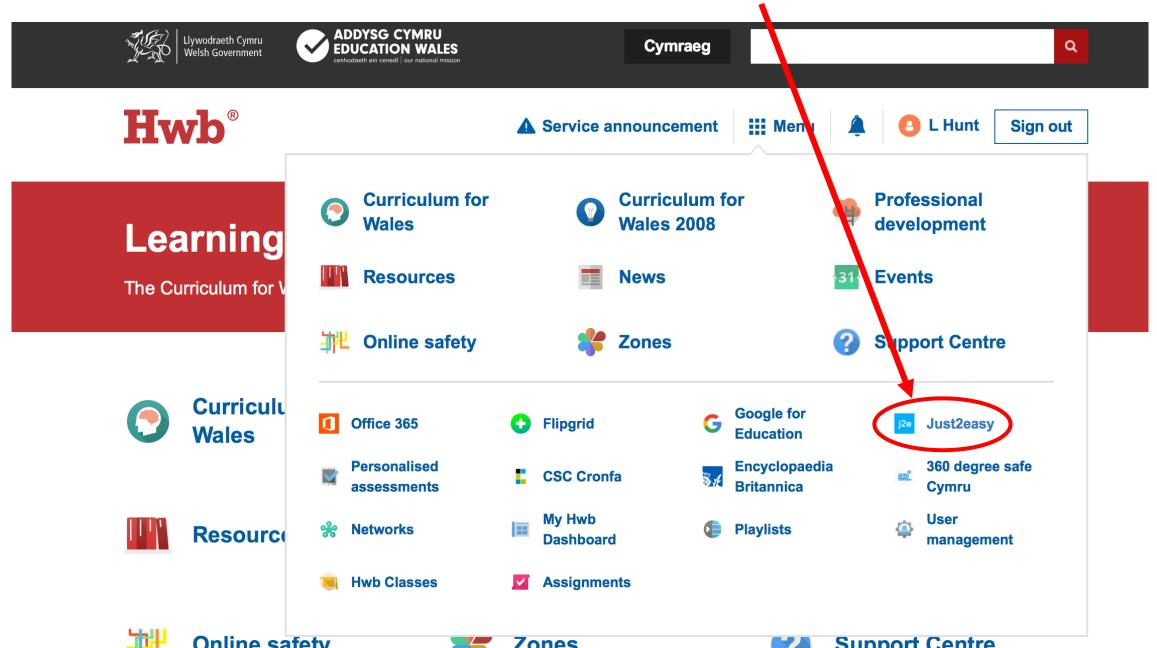






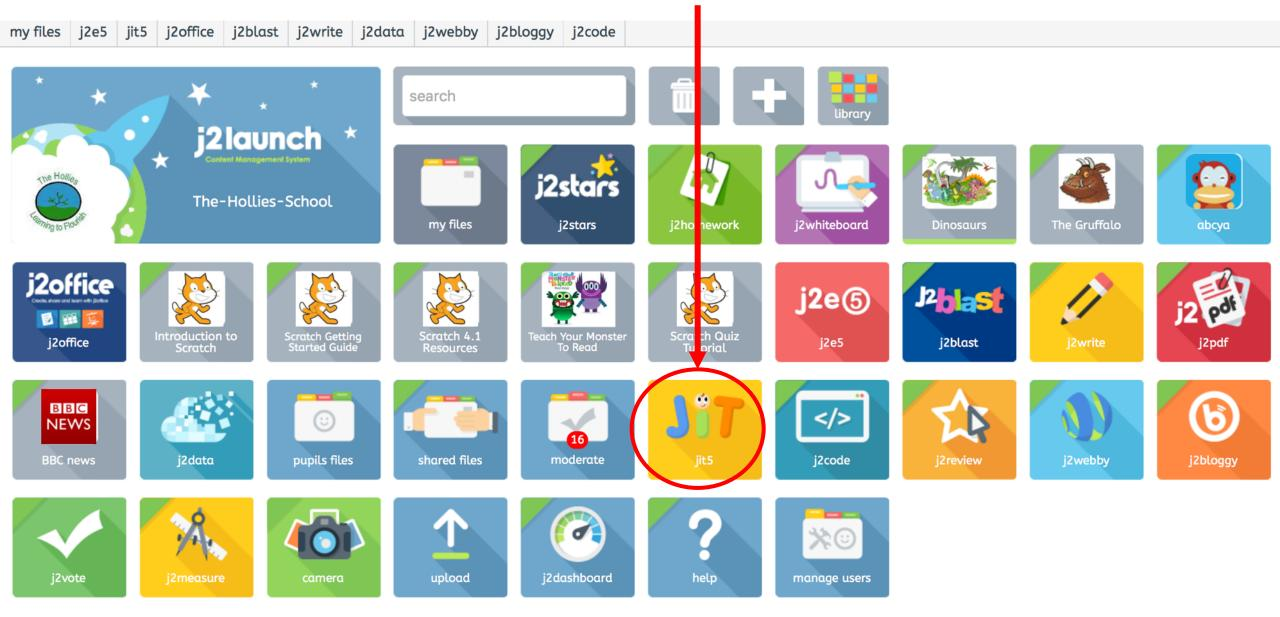


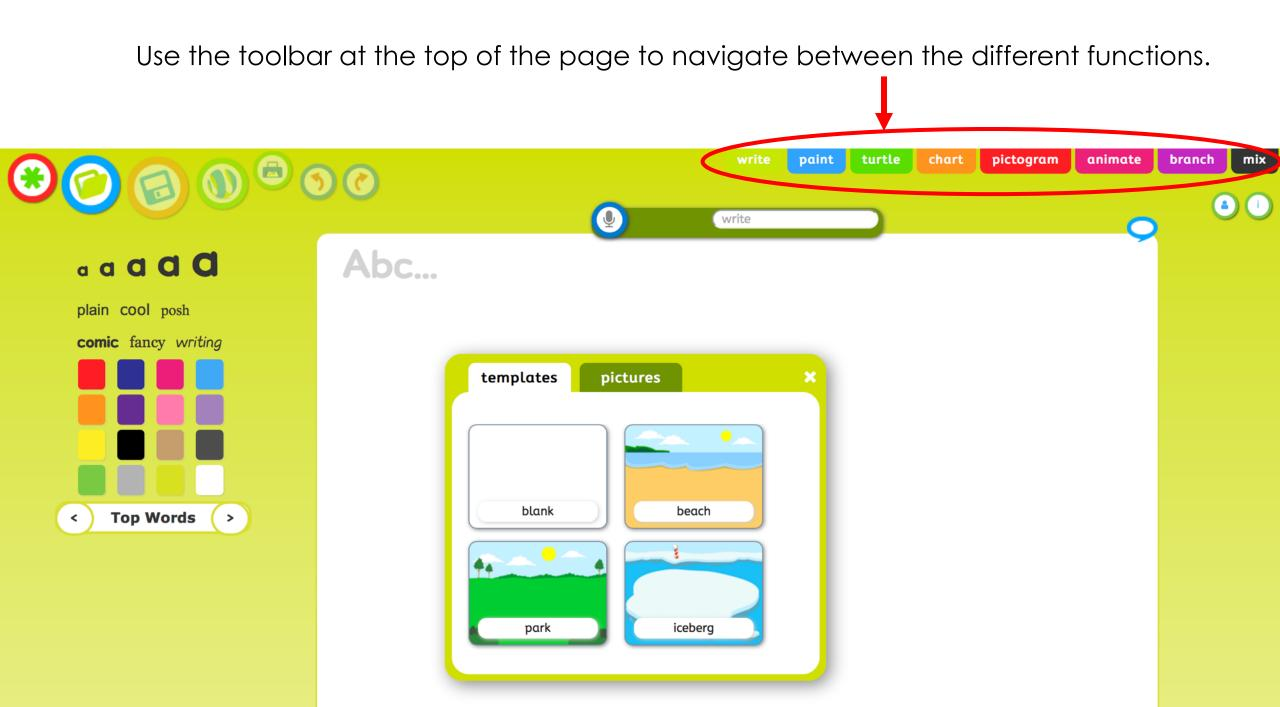
## Click on the 'Just2easy' option.



## Click on the 'Jit5' logo.

Note: This page may look different as it is personalised to each user.





## Write.

A simple to use writing tool, ideal for stories. A choice of word banks are available to help support this age group. Children will enjoy experimenting with presentation and style. Coloured backgrounds can be chosen to aid learning.



#### Paint.

Paint is an easy to use creative tool.

Children can paint freely with different sizes and colours. Shapes and stamps are easily selected, as well as colourful template backgrounds, and pictures from a picture bank.



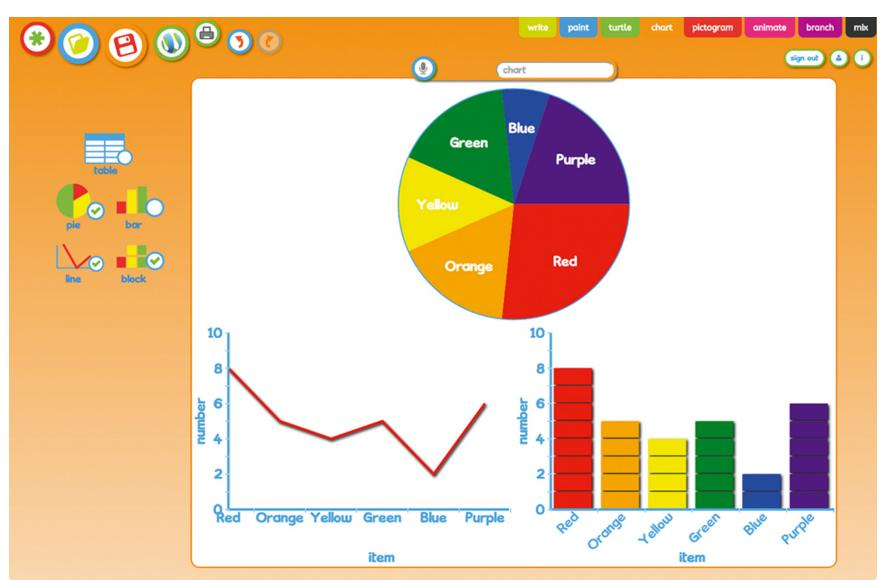
## Turtle.

Turtle teaches children the initial concepts of direction and simple programming. Children can design their own 'turtle' and plan a route for it to follow. Fantastic nursery rhyme and adventure templates are included.



#### Chart.

Chart gives the simplest introduction to line, block, pie, and bar charts. Simply mix one or more chart type together on the page. You will see the charts update instantly as the numbers in the table are changed.



#### Pictogram.

A fun introduction to data handling. Pick from a range of topics such as colours, pets or favourite fruits then click the buttons to add or take away the relevant pictures. Draw your own pictures or select from the picture bank.



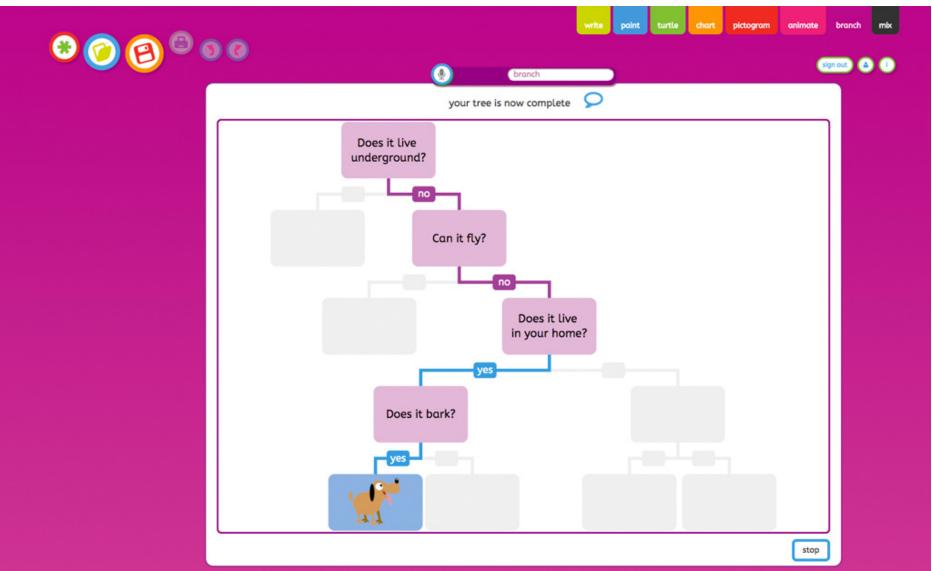
#### Animate.

Animate is a tool for creating simple but exciting animations. It is a natural progression for children to draw a picture in paint, then use animate to make part of it move. Make snowflakes fall, crabs scuttle, and cars race.



#### Branch.

Branch brings sorting and sequencing to life by making it very simple for pupils to create their own branching database. Select a group of images or words and use yes/no questions to sort them and create a branching database.



#### Mix infant e-portfolio.

Blend together any of the other tools into a mini e-portfolio. Add a picture to some text on one page, then move on to an animated story on the next, for example.

